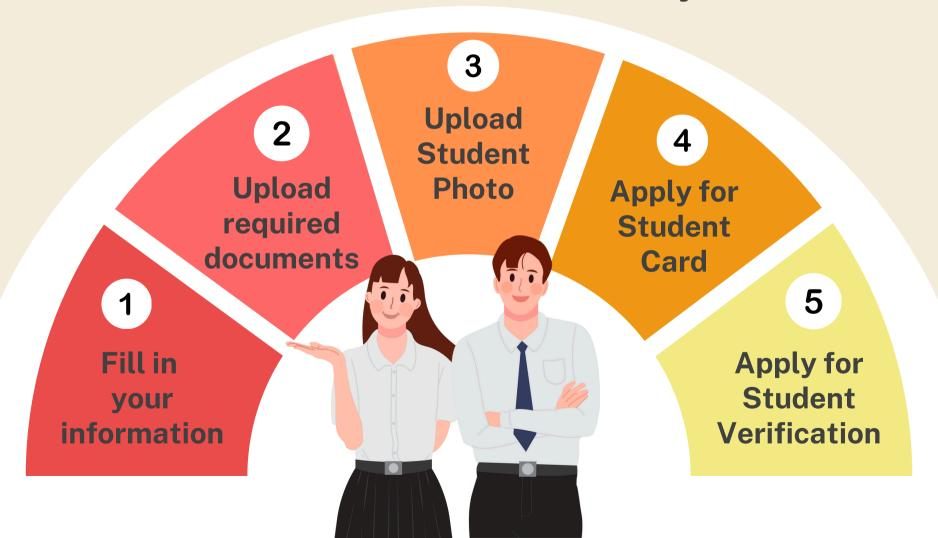


How to register

as a New Undergraduate Students
Thammasat University





1 Fill in your information

Log in

Go to www.reg.tu.ac.th
Log in with your student no.
and passport

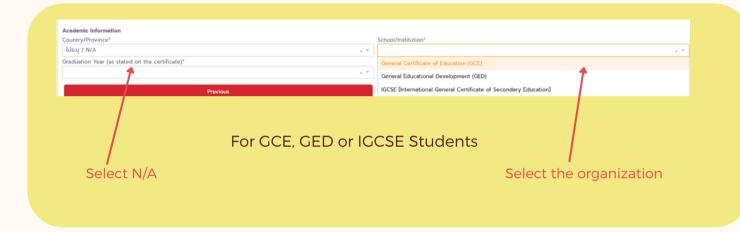


Student Background Education Background Address Information Others Information	
Personal Information Title: Unonco / Miss	First Name(for Thai) noatou First Name (BLOCK LETTERS)
Family Name(for Thai) SSSUMACS	TEST
Family Name(BLOCK LETTERS) THAMMASAT	Date of Birth (DD/MM/YYYY) 01/01/2025
Nationality Inst / THAI	Netional ID Card No / Pessport No. 1111111111111
Date of Issue (DD/MM/YYYY) e.g. 22/01/2014 28/04/2024	Dete of Expiry (DD/MM/YYYY) e.g. 22/01/2014 12/10/2032
(8) (9) (2) (2)	12/10/2032 Next

- Fill in your personal Information
- Press submit



Example of how to fill in the information



School/Institution

If you don't find your school, please click at Add School Form

General Educational Development (GED)

* *

If your institution is not on the list, please submit this request form. Once the institution has been added, you will be informed via email within two business days.



2 Upload required documents

Documents Upload Instruction Upload documents in a PDF File within 4 MB per file. Ensure that all document files are correct before uploading. If the uploaded document files are incorrect, you can choose (a) to delete the file and select a new one. Attach new students documents Waiting for Passport (Required) Import Browse No file chosen Proof of education (Required) Waiting for import i.e. Academic records and qualification certificate ♣ Browse No file chosen Certificate of Name Change - If any Waiting for * Upload this only if the information on document no. 1 and 2 don't Import match No file chosen

1. Passport

- 2. Proof of Education
- I.e. Academic records and Qualification Certificate
- *The date of graduation is required
- 3. Certificate of Name Change- If any

Upload this documents only if the information on document no. 1 and 2 don't match

*The date of graduation is required



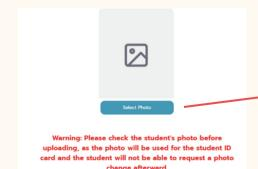
3 Upload your Student Photo

Requirement

- Style: Color photo
- Size: 5x6 cm or 591x709 pixels
- Resolution: 300 dpi
- File Size: 50 KB 1 MB
- File Type: .JPG
- Lighting: No flash or extremely bright
- File Naming: Save the file name as your student number



Photo Upload

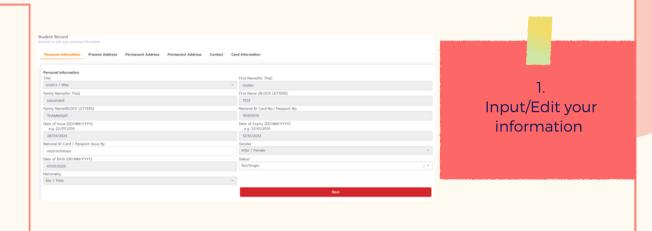


If the selected image is incorrect, you can click 'Select Photo' to upload it.



4 Apply for Student Card

- **01.** Input/Edit your information
- **02.** Press Submit
- Receive your student card:
 Follow the announcement on the
 Registrar.TU Facebook page or at
 www.reg.tu.ac.th



2. Press Submit





Example of how to fill in the information

District* Bang Khla Postal Code* 24110 Previous Next Due to Thailand Bank regulations, your current address and mobile number must be in Thailand.	Road/Street* nuuGGG District* Bang Khla Previous Previous Province/State* CHACHOENGSAO Subdistrict* Bang Krachet Postal Code* 24110 Previous Next Due to Thailand Bank regulations, your current address and mobile number must be in Thailand	THAILAND		House/Room number*	
District* Bang Khla Postal Code* 24110 Previous Next Due to Thailand Bank regulations, your current address and mobile number must be in Thailand.	CHACHOENGSAO District* Bang Khla Postal Code* 24110 Previous Next Due to Thailand Bank regulations, your current address and mobile number must be in Thailand		, v	6966	
District* Bang Khla Postal Code* 24110 Previous Next Due to Thailand Bank regulations, your current address and mobile number must be in Thailand.	District* Bang Khla				
Bang Khla Postal Code* 24110 Previous Next Due to Thailand Bank regulations, your current address and mobile number must be in Thailand.	Bang Khla Postal Code* 24110 Previous Next Due to Thailand Bank regulations, your current address and mobile number must be in Thailand	nuuGGG		CHACHOENGSAO	
Postal Code* 24110 Previous Next Due to Thailand Bank regulations, your current address and mobile number must be in Thailand.	Postal Code* 24110 Previous Next Due to Thailand Bank regulations, your current address and mobile number must be in Thailand				
Previous Next Due to Thailand Bank regulations, your current address and mobile number must be in Thailand.	Due to Thailand Bank regulations, your current address and mobile number must be in Thailand		. ~	Bang Krachet	
THE VOLUCION I DAVE A RESIDENCE OF MODILE DRODE NUMBER IN TRAILAND VEHENDER VOULTACHIEV'S DELAIS	If you don't have a residence or mobile phone number in Thailand yet, enter your faculty's detail				

5 Apply for **Student Verification**

- Download and print a Student Verification Form
- Download and print a Letter of Consent
- Submit both documents to your previous institution
- Submit the verified documents to your faculty in Thammasat University *For document submission, please contact the faculty



For GCE, GED, IGCSE Students or others

 Students download a Letter of Consent and submit it along with the examination results to your faculty. For document submission, please contact the faculty.

Note: Students are able to download the letter and form of verification after having completed 4 previous steps.





Student Verification Form

- Aunti	THAMMASAT UNIVERS
	OFFICE OF THE REGIST
w)	99 MOO 18 PAHOLYOT
the cart	www.reg.tu.ac.th

TIN ROAD, KLONG LUANG, PATHUMTHANI. 12121 THAILAND

The applicant is applying for an admission to Thammasat University. Please find the

applicant's details below that we are seeking to verify. Thank you in advance for you

Student ID (Thammasat Liniversity)

assistance and attention to this matter Educational Qualification Verification For the Applicant Correct as per your records (Yes/No) If no, please provide details as per you

Given Name (s Date of Birth Major/Field of Study

or Stamp

Note: Please submit completed form by postal mail: Office of the Registrar, Thammasat Universit (Ranesit Campus), 99 Moo 18, Paholyothin Road, Klong Nueng, Klong Luang, Pathumthani 12121, Thailand

Letter of Consent

หนังสือยินยอมให้เปิดเผยข้อมูลแก่บุคคลที่สาม	
LETTER OF CONSENT TO DISCLOSE INFORMATION TO A THIRD PARTY	

ข้าหเจ้า (ชื่อ-นามสกล

หมายเลขโทรศัพท์

results and (if any)

ด้านการศึกษาของข้าหเจ้าแก่บุคคลที่สามที่ระบรายละเอียดไว้ด้านล่างนี้เพื่อวัตถุประสงค์ในการตรวจสอบประวัติการศึกษา/หรือ เลกสารทางการศึกษา ข้าทเจ้ารับพราบว่าข้อมลของข้าทเจ้าที่มหาวิทยาถัยจะเปิดเมยได้แก่ ชื่อและบาบสกลขณะที่ศึกษา หลักสตรที

ศึกษา ระยะเวลาการศึกษา วูฒิที่สำเร็จการศึกษา วันที่สำเร็จการศึกษา ผลการศึกษา และอื่นๆ (ถ้ามี)

and/or academic documents verification. Lunderstand that my information released by the University will include

รายละเอียดของบุคคลที่สามที่ตรวจสอบประวัติ/ Third Party Organization Requesting Verification ขื่อหน่วยงาน/Organization Name: สำนักงานทะเบียนนักศึกษา มหาวิทยาลัยธรรมศาสตร์ พื่อยู่/Address: 2 ถนนพระจันทร์ อาคารอเนกประสงค์ 1 ขั้น 4 แขวงพระบรมมหาราชวัง เขตพระนคร กรุงเทพมหานคร 10200

(2 Phra Chan Alley, Phra Borom Maha Ratchawang, Phra Nakhon, Bangkok 10200) โทรศัพท์/Phone: 02-6132744

วันที่/Date (DD/MM/YYY)

Sign and Date

อีเมล/Email: newstudentverify.tpg/rev.tu.ac.th



TU E-mail

Where to Check your E-mail Address

: accounts.tu.ac.th or search TU Email via Google

When To Check your E-mail Address

: 3 business days after having completed the New Student Registration

For more information: Please contact The Office of Information and Communication Technology or ICT TU at ict.tu.ac.th or scan QR Code below





Duration for Registration

The student registration process must be complete before the course enrollment or according to the University's schedule or must be complete within 14 days since the first day of semester. If there is an incomplete document, the registration is considered as invalid. Unless there is a necessary cause, you are required to contact the faculty and notify the Office of The Registrar immediately.

Contact us

- · Rangsit, Lampang and Pattaya Campus: register@reg.tu.ac.th
- Tha Prachan Campus: prachan@reg.tu.ac.th